ID-RP2010V (144 MHz, DV/FM) ID-RP4010V (430 MHz, DV/FM) ID-RP1200VD (1.2 GHz, DV/DD/FM)

DIGITAL REPEATERS

D-STAR DV/DD^{**} and FM Mode Compatible All-in-One Package Digital Repeater

The ID-RP2010V/RP4010V/RP1200VD is a 144/430/1200 MHz Digital repeater compatible with the D-STAR as well as analogue FM for mixed mode operation. With an internal controller, the RF modules can function as a single band D-STAR/FM repeater. (ID-RP2C Controller is not required.)

For repeater owners with limited Internet resources, the optional UX-262 LTE Unit provides wireless Internet access. Combine the LTE unit and the Internet Gateway function, you can drop a repeater anywhere with LTE connectivity and be on the global network. *1 DD mode is available for ID-RP1200VD, 1200 MHz repeater only.

Integrated Controller Function

י אטכיע

Simple Internal Gateway Function

Compatible with Repeater Controller, ID-RP2C

Digital/Analogue Mixed Mode Operation

- DD Mode Operation (ID-RP1200VD only)
- Optional LTE Unit, UX-262 for Wireless Internet Connection
- High Duty Cycle Operation
 New RF Direct Sampling*² and FPGA
- *2 For ID-RP2010V/RP4010V. Down conversion IF sampling for ID-RP1200VD.

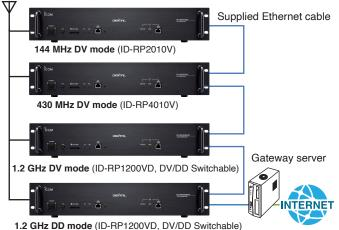


* Above photo shows the ID-RP4010V.



The D-STAR repeater, ID-RP2010V/RP4010V/RP1200VD has an integrated controller function with the RF module unit. Each repeater can work as an independent repeater to relay received signals. When connecting repeaters with a supplied Ethernet cable, cross-band operation is possible.

D-STAR Repeater Site (Full System)



Up to 4 modules can be connected to one gateway server. The DD mode repeater must be directly connected to the gateway server.

Compatible with Repeater Controller, ID-RP2C

These new D-STAR repeaters are also compatible with the external repeater controller, ID-RP2C. You can replace a repeater module in an existing ID-RP2 series D-STAR repeater site to use with the ID-RP2C repeater controller.

DD Mode Operation (ID-RP1200VD only)

The 1.2 GHz repeater, ID-RP1200VD works in either DV or DD mode (switchable). DD mode provides data communication and Internet access at 128 kbps. The IC-9700, which has 1.2 GHz DD mode, becomes your wireless modem through your computer's Ethernet port.

Optional LTE Unit, UX-262 for IP Connection

By installing the optional LTE unit, the repeater can be directly connected to an LTE network* and the Internet. When using multiple repeater modules in a site, one LTE network can be shared with the multiple repeater modules. (up to 4 modules)

* Network coverage provided by a generally available data SIM card. A static Global IP address is required for the Internet SIM.

Simple Internal Gateway Function

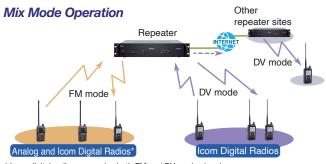
In combination with the optional LTE unit and simple internal Gateway function, a provisional D-STAR repeater site* can be easily deployed in the field in an emergency situation.

* Please check the legal requirements in your country before using the provisional repeater site.

D-STAR DV/Analogue FM Mix Mode Operation*

When using the Mix mode operation, the repeater receives both D-STAR DV and analogue FM mode signals and relays the received signal in the same mode. This Mix mode function is convenient for migrating an existing analogue repeater to an D-STAR repeater, while keeping analogue FM mode compatibility. Single mode operation (either DV or FM mode) is also programmable. For analogue FM mode operation, CTCSS, DTCS codes and 1750 Hz tone are programmable.

* The D-STAR gateway function cannot be used with FM mode signal.



* Icom digital radio can receive both FM and DV mode signals.

High Duty Cycle Operation

Employing a high-performance power amplifier, the D-STAR repeater can endure up to 60 minutes of continuous transmission and provides a reliable high duty cycle operation at 25 W RF output*.

* 25 W RF output power for ID-RP2010V/ID-RP4010V. 10 W output for ID-RP1200VD

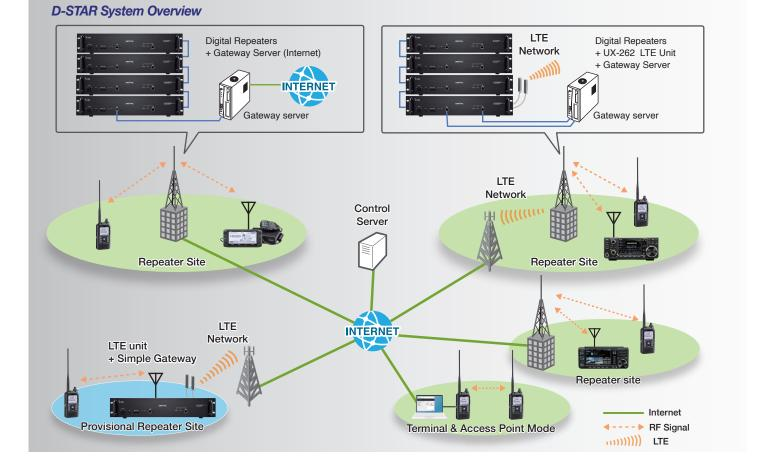
New RF Direct Sampling and FPGA Platform

The ID-RP2010V/RP4010V repeaters use the RF Direct Sampling method. For 1.2 GHz, the Down Conversion IF sampling is used in the ID-RP1200VD repeater. Signals are processed in the FPGA digital domain, that eliminated distortion and other elements seen in the legacy superheterodyne receivers. The result is receiver sensitivity that is greatly improved.

Other Features

- 19-inch rack mount 2U height low profile
- CW ID/Voice ID transmitter
- SD card slot for firmware update, saving setting data and FM mode Voice ID audio
- 10 MHz reference signal input

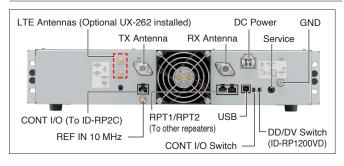
ID-RP2010V·ID-RP4010V·ID-RP1200VD



FRONT PANEL VIEW (Photo shows ID-RP2010V)




REAR PANEL VIEW (Photo shows ID-RP2010V)



OPTIONAL UNIT

UX-262: LTE unit (including two connection cables and LTE antennas) An Internet SIM card must be prepared separately.





Icom Inc.

SPECIFICATIONS

ID-RP2010V·ID-RP4010V·ID-RP1200VD

DIGITAL REPEATERS

		ID-RP2010V	ID-RP4010V	ID-RP1200VD	
GENERAL					
Frequency range	EUR	TX/RX: 144–146 MHz	TX/RX: 430–440 MHz	TX/RX: 1240–1300 MHz	
Type of emission		F3E, F7W,F3E, F7W,F2A (ID transmission)F2A (ID transmission)		F3E, F1D, F7W, F2A (ID transmission)	
Frequency stability		±0.5 ppm or less (-10 °C to +50 °C) ±0.5 ppm or less (-10 °C to +50 °C)		± 0.5 ppm or less (–10 °C to +50 °C)	
Transfer rate		DV: 4.8 kbps DV: 4.8 kbps		DV: 4.8 kbps, DD: 128 kbps	
Antenna impedance		50 Ω 50 Ω		50 Ω	
Power supply requirement	nt	13.8 V DC ±15 %	13.8 V DC ±15 % 13.8 V DC ±15 %		
0 1 1 1 1 1 1 1 1 1 1	TX	Less than 9.0 A (High), 4.0 A (Low)	Less than 7.0 A (High), 3.0 A (Low)	Less than 5.0 A (High), 3.0 A (Low)	
Current drain (approximate)	RX (Max. AF power)	Less than 1.8 A	Less than 1.8 A	Less than 1.8 A	
Operating temperature ra	nge	–10 °C to +50 °C, –14 °F to +122 °F	–10 °C to +50 °C, –14 °F to +122 °F	−10 °C to +50 °C, −14 °F to +122 °F	
Dimensions (Projections not	t included, $W \times H \times D$)	482 × 88 × 275 mm, 19.0 × 3.5 × 10.8 in	482 × 88 × 275 mm, 19.0 × 3.5 × 10.8 in	482 × 88 × 275 mm, 19.0 × 3.5 × 10.8 ir	
Weight (approximate)		6 kg, 13.2 lb	6 kg, 13.2 lb	6 kg, 13.2 lb	
TRANSMITTER					
Output power (High, Low)		25 W, 2.5 W	25 W, 2.5 W	10 W, 1 W	
	DV/DD	Digital GMSK modulation (DV only)	Digital GMSK modulation (DV only)	Digital GMSK modulation	
Nodulation system	FM	Digital Reactance modulation	Digital Reactance modulation	Digital Reactance modulation	
Occupied bandwidth	DV	Less than 6 kHz	Less than 6 kHz	Less than 6 kHz	
	DD	-	_	Less than 150 kHz	
Maximum frequency dev	riation	±5.0 kHz/±2.5 kHz (FM, Wide/Narrow)	±5.0 kHz/±2.5 kHz (FM, Wide/Narrow)	±5.0 kHz/±2.5 kHz (FM, Wide/Narrow)	
Spurious emissions		Less than -63 dB Less than -61.8 dB		Less than –53 dB	
Jnwanted emissions		Less than -60 dB	Less than –60 dB	Less than –50 dB	
RECEIVER					
Receiver system		RF Direct Sampling	RF Direct Sampling	Down Conversion IF Sampling	
Intermediate frequencies		_	_	311 – 371 MHz	
	DV (1% BER, PN9)	Less than –13 dBµV (0.22 µV)	Less than –13 dBµV (0.22 µV)	Less than –13 dBμV (0.22 μV)	
Sensitivity	DD (1% BER, PN9)	-	-	Less than 4 dBµV (1.59 µV)	
	FM (12 dB SINAD)	Less than –15 dBµV (0.18 µV)	Less than –15 dBµV (0.18 µV)	Less than –15 dBµV (0.18 µV)	
	DV (12.5 kHz spacing)	Less than –50 dB	Less than –50 dB	Less than –40 dB	
Selectivity	DD (300 kHz spacing)			Less than –40 dB	
Selectivity	FM (15 kHz bandwidth)	More than 12 kHz/–6 dB Less than 20 kHz/–60 dB	More than 12 kHz/–6 dB Less than 20 kHz/–60 dB	More than 12 kHz/–6 dB Less than 20 kHz/–60 dB	
	DV (20 kHz spacing)	Less than –60 dB	Less than –60 dB	Less than –50 dB	
ntermodulation rejection	DD (300 kHz spacing)	_	_	Less than –50 dB	
ejecuon	FM	Less than –60 dB	Less than –60 dB	Less than –50 dB	
Receive spurious		Less than 2 nW (–57 dBm)	Less than 2 nW (–57 dBm)	Less than 2 nW (–57 dBm)	
Spurious and image rejection		More than 55 dB	More than 55 dB	More than 50 dB	
Audio output power		More than 2.0 W (at 10% distortion with 8 Ω load)	More than 2.0 W (at 10% distortion with 8 Ω load)	More than 2.0 W (at 10% distortion with 8 Ω load)	

All stated specifications are subject to change without notice or obligation.

Supplied accessories:

• DC power cable (3 m, 9.8 ft)	• Ethernet cable (0.6 m, 2.0 ft)	 USB cable (1 m, 3.2 ft) 	
• Fuses	 Rubber stands 	 Allen wrench 	

Repeater Compatibility with Icom Digital Transceivers

	IC-9700	IC-705	IC-7100	ID-51E	ID-5100E	ID-4100E
ID-RP2010V	~	~	v	v	~	~
ID-RP4010V	~	~	~	~	~	~
ID-RP1200VD	🖌 (DV/DD)	-	_	_	_	_

lcom, lcom Inc. and the lcom logo are registered trademarks of lcom Incorporated (Japan) in Japan, the United States, the United Kingdom, Germany, France, Spain, Russia, Australia, New Zealand and/or other countries. All other trademarks are the properties of their respective holders. D-STAR (Digital Smart Technology for Amateur Radio) is a digital radio protocol developed by JARL (Japan Amateur Radio League).

Icom Inc. 1-1-32, Kamimina	ami, Hirano-Ku, Osaka 547-0003, Japan Phone:	+81 (06) 6793 5302 Fax: +81 (06) 6793 0013	www.icomjapan.com	Count on us!	
Icom America Inc. www.icomamerica.com	Icom (Europe) GmbH www.icomeurope.com	Icom (Australia) Pty. Ltd. www.icom.net.au	Your local distrib	outor/dealer:	
Icom Canada www.icomcanada.com	Icom Spain S.L. www.icomspain.com	Icom Asia Co., Ltd. www.icomasia.com			
Icom Brazil E-mail: sales@icombrazil.com	Icom (UK) Ltd. www.icomuk.co.uk	Shanghai Icom Ltd. www.bjicom.com			

Icom France s.a.s. www.icom-france.com

A4 20XXZ5270

© 2020 Icom Inc.